

# WiseImage 12 for Windows

The Ultimate image and vector processing tool

Automatic R2V and V2R conversion

Look and feel of a 2D CAD application

Autodesk DWG 2011 support

FineReader OCR in the Pro version

Intelligent raster selection and editing

Open Architecture with COM interface

Batch processing

# What is WiseImage?

WiseImage is a new generation of 2D standalone application for raster editing, raster-to-vector conversion and drawing revision. WiseImage enables you to make quick changes, editing, correction or automatical and semi-automatical raster-to-vector conversation of technical drawings, scanned maps, plans, drafts, sketches and other graphics. It blends raster and vector, CAD functionality and image processing capabilities perfectly –everything in a single cost-effective application.

### Who needs WiseImage?

WiseImage is the solution for everybody who focuses not only on the new design but also on restoration, updating and drawing revision. For them Wiselmage is a better CAD than your favourite CAD. This makes WiseImage a one-stop-solution for a wide range of applications - GIS, cadastral, aerial and satellite image processing, architecture, engineering, schematics to mention but a few.

# Wiselmage features

Native CAD-style interface with command line and layouts with viewports, combined with highend image processing, results in a strong synergetic effect! WiseImage works with 2010 DWG files exactly as a CAD application and processes raster files as the best image processing application. It looks like CAD as its Workspaces include Drawing Layouts and Viewports. Dimension and Line Styles, Hatch types and User Coordinate Systems, everything are very common to CAD user.

The other side of WiseImage is a set of premium raster tools to process scanned drawings, satellite imagery, or other raster graphics.

And the crossroad of raster and vector graphics is the WiseImage capabilities to work with raster and vectors together as if it is the single vector drawing.

### What are Wiselmage's benefits?

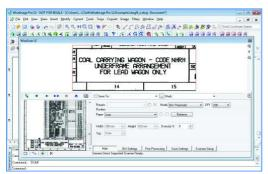
WiseImage provides the most advanced solution for raster, vector and raster-to-vector conversion of raster images on the market. With the powerful suite of tools of WiseImage you can edit scanned drawings and maps easily. WiseImage allows you to save redrafting time and boost up your productivity.

#### One step from scanner to CAD

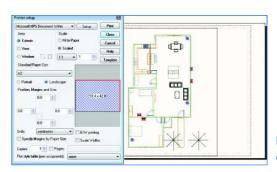
 $Large format \, scanners \, produce \, high-quality \, black \, and \, white, \, greyscale, \, or \, colour \, raster \, images. \, To \, colour \, raster \,$ effectively transfer scanned drawings to CAD, efficient post-processing software is necessary; the ideal solution is WiseImage. Built-in is a high-end scanning module called WiseScan with native support for most wide-format scanners. Image cleanup, correction, calibration, bit-depth reduction and raster-to-vector conversion with Wiselmage eliminates repetitive and time-consuming manual procedures.



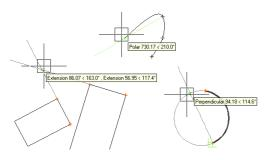




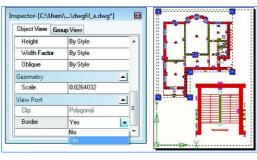
WiseScan



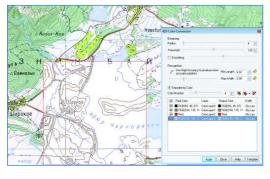
Print Setup and Layout



CAD drafting tools



Viewport with polyline contour



Colour raster- tovector conversion

# **CSoft**



CSoft AS Storgaten 26, N-2000 Lillestrom, Norway

Phone: +47 6484 7110 E-mail: sales@csoft.com Internet: www.csoft.com

# High quality image processing with precision

Exact calibration is essential when processing scanned drawings. Wiselmage offers multiple options for selecting the most suitable method, importing coordinate values or assigning point positions manually. High quality transformation algorithms provide very accurate results.

Full colour images are huge so it is vital to minimize image file sizes. Wiselmage can do this without any loss of information. Coloured areas can be combined according to colour similarities or by referring to their distribution frequencies. With the help of this technology the number of colours in an image can be reduced from millions to tens.

In WiseImage it is possible to crop, change resolution, scale, deskew, and calibrate colour and greyscale raster images. It is possible to change brightness, contrast, hue and saturation and adjust the colour gamut, improve image quality and apply colour filters. Users can easily manage the colours of the image and create/edit LUT files. It is easy to edit, construct or add information onto these images, even rasterizing vectors to generate raster file as often required for compliancy purposes. Merging monochrome and colour images is also a one-click task.

### Intelligent raster objects and tracing

Wiselmage offers several advanced options for working with raster and vector data. One such is the unique technology to select raster objects or separate them into layers. This feature is based on the intelligent selections and the smart WiseObject (text, hatches, and lines) selection. Wiselmage has an advanced tracing function (semi-automatic – interactive raster to vector conversion) for colour, greyscale or monochrome images. In addition to easy detailed objects tracing in Wiselmage, it is possible to trace raster shapes that correspond with vector templates. Select a raster shape and Wiselmage will automatically match it to the appropriate vector object from a default Symbol Library or a customized library created to match user requirements. The polyline tracing feature includes auto-detection of tracing direction.

## Wiselmage for CAD and GIS users

WiseImage is fully featured with all typical 2D-CAD tools. It has an advanced Viewports, Layouts and Layers support. Its vector drawing and editing capabilities are comparable to any industry-standard 2D CAD package. Vector objects (Text, Dimensions) have associated Styles similar to e.g. AutoCAD. WiseImage can read and write most popular CAD and GIS formats. The data exchange capability of WiseImage makes for a smooth transition from a CAD or GIS-data digitizing application to WiseImage.

### 'Pro' means professional

Automatic Raster-to-vector conversion. The professional version of Wiselmage is Wiselmage Pro. It features automatic conversion of scanned drawings to CAD files, one-by-one or in batch mode - even overnight. Conversion after fine-tuning of the template parameters with the built-in preview allows for very precise results. Templates can be named, saved and called as required. The result of a vectorization will include vector graphics and text. OCR is provided by the world leading FineReader OCR Engine 9.0.

Vector enhancement tools. WiseImage Pro has a comprehensive set of tuning tools for the auto-correction of vectors obtained as a result of a raster-to-vector conversion, such as merging a group of vectors to an object of a given type (e.g. some segments to an arc or circle), trimming, extending and more.

Open architecture. The COM interface as well as built-in script editor opens new horizons for 3<sup>rd</sup>-party developers. There are no other CAD software with raster processing and R2V functionality offering an open programming interface.

Your local partner is: